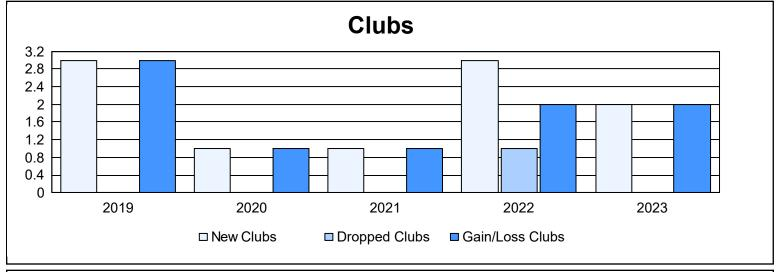
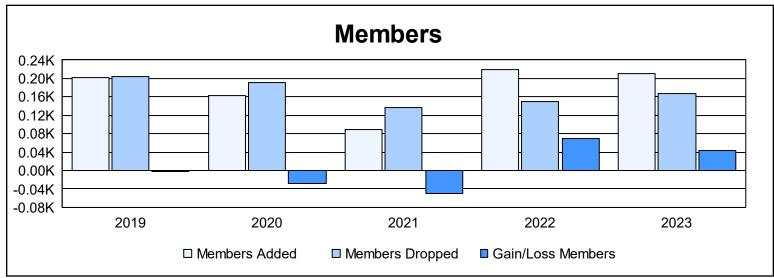
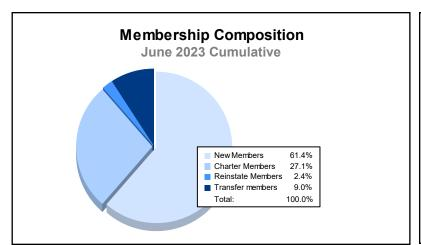
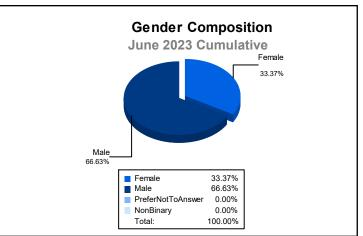
District 108IA2 As of June 2023 Cumulative

Year	New Clubs	Dropped Clubs	Gain/ Loss Clubs	New Members	Charter Members	Reinstate Members	Transfer Members	Total Member Added	Total Members Dropped	Gain/ Loss Members
2018-2019	3	0	3	94	93	5	10	202	204	-2
2019-2020	1	0	1	110	33	2	17	162	191	-29
2020-2021	1	0	1	55	22	4	7	88	137	-49
2021-2022	3	1	2	123	81	1	15	220	150	70
2022-2023	2	0	2	129	57	5	19	210	167	43
Average	2	0	2	102	57	3	14	176	170	7









MBR0065 Page 2 of 2 5/10/2024 0:26:46PM